



Financial Report

For the month ending September 30, 2016

Office of the Treasurer

Stanley J. Bahorek, Treasurer/CFO Michael McCammon, Controller **Office of Budget & Financial Management**

Scott Gooding, Executive Director



SEPTEMBER 2016, YEAR TO DATE

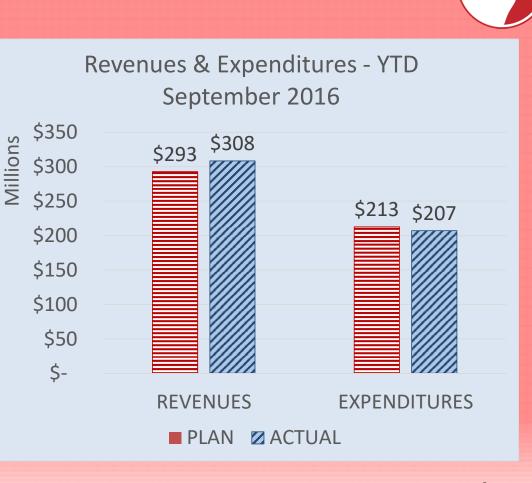
Actual results compared to Plan

BoE 10/18/2016

SUMMARY

Revenues over plan

Expenditures under plan

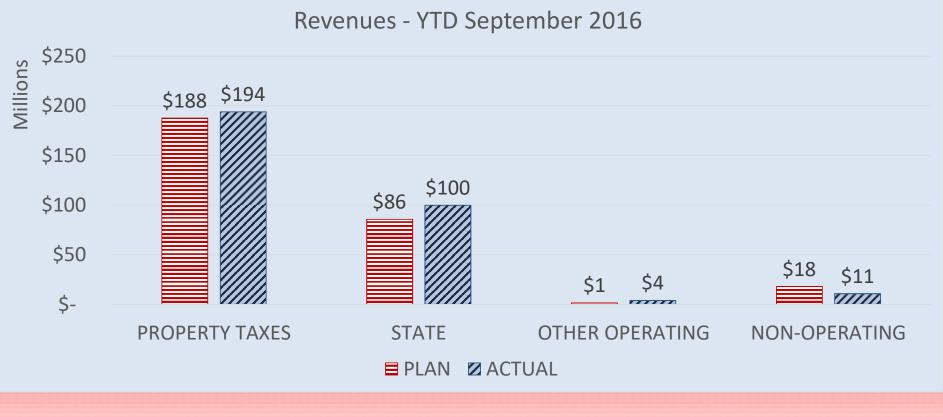




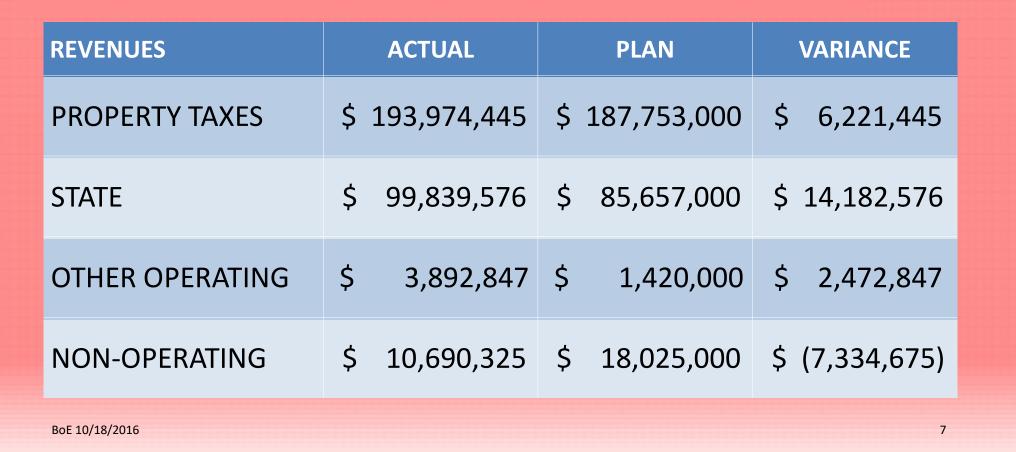
CATEGORY	ACTUAL	PLAN	VARIANCE
REVENUES	\$ 308,397,193	\$ 292,855,000	\$ 15,542,193
EXPENDITURES	\$ 207,045,572	\$ 212,712,800	\$ (5,667,228)
END. CASH BAL.	\$ 233,246,994	\$ 212,037,573	\$ 21,209,421
BoE 10/18/2016			4



CATEGORY	ACTUAL	PLAN	VARIANCE
REVENUES	\$ 308,397,193	\$ 292,855,000	\$ 15,542,193
EXPENDITURES	\$ 207,045,572	\$ 212,712,800	\$ (5,667,228)
END. CASH BAL.	\$ 233,246,994	\$ 212,037,573	\$ 21,209,421



BoE 10/18/2016

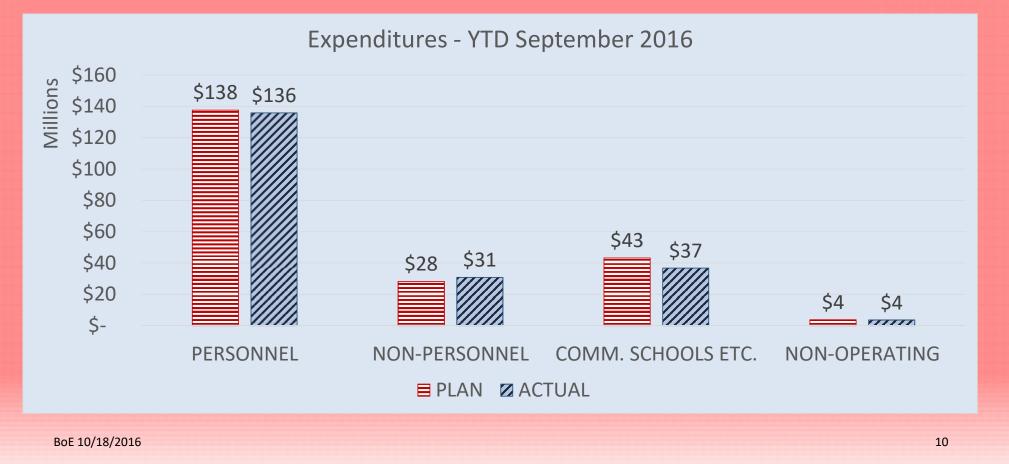


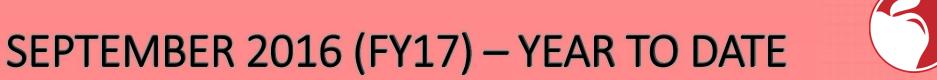
SEPTEMBER 2016 (FY17) – MONTHLY





CATEGORY	ACTUAL	PLAN	VARIANCE
REVENUES	\$ 308,397,193	\$ 292,855,000	\$ 15,542,193
EXPENDITURES	\$ 207,045,572	\$ 212,712,800	\$ (5,667,228)
END. CASH BAL.	\$ 233,246,994	\$ 212,037,573	\$ 21,209,421





EXPENDITURES	ACTUAL	PLAN	VARIANCE	
PERSONNEL	\$ 135,811,016	\$ 137,586,000	\$ (1,774,984)	
NON-PERSONNEL	\$ 30,883,820	\$ 28,234,800	\$ 2,649,020	
COMM. SCHOOLS, ETC.	\$ 36,762,366	\$ 43,192,000	\$ (6,429,634)	
NON-OPERATING	\$ 3,588,370	\$ 3,700,000	\$ (111,630)	
BoE 10/18/2016 11				

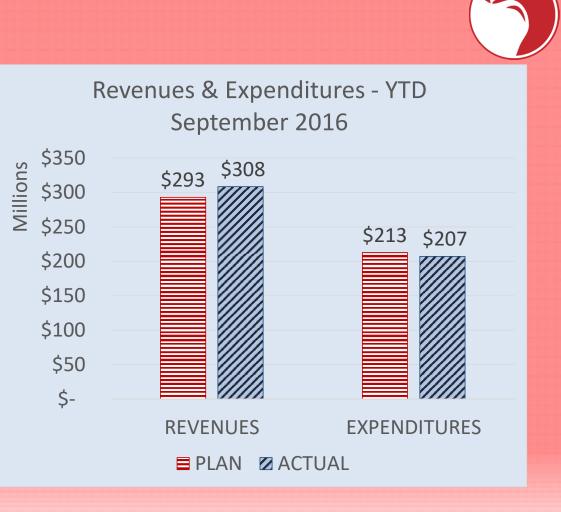
SEPTEMBER 2016 (FY17) – MONTHLY



SUMMARY

Revenues over plan

Expenditures under plan







Financial Report

For the month ending September 30, 2016

Conclusion